

Analytical Solution for the Steady Poroelastic State under Influence of Gravity

Ekkehard Holzbecher

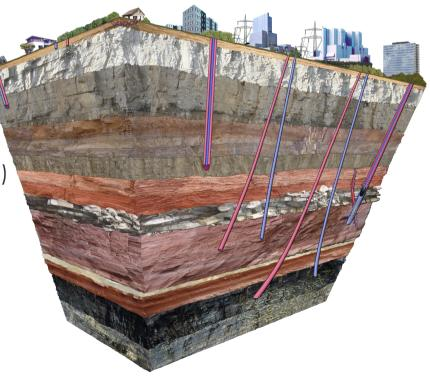
German Univ. of Technology in Oman (GUtech)

E-mail: ekkehard.holzbecher@gutech.edu.om

Introduction

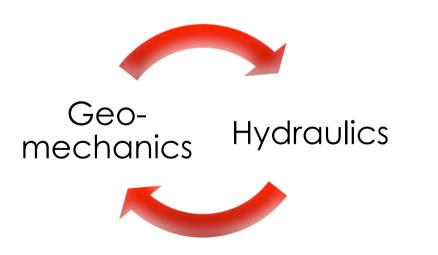
Applications of poroelastic models

- Liquid waste injection
- Nuclear waste disposal
- CO2 sequestration
- Hydraulic stimulation
- Steam assisted gravity drainage (SAGD)
- Hydrate deposits
- Energy piles
- Soil liquefaction



Coupled hydraulicmechanical regime (HM)

- Changed stress regime effects fluid flow
- Alteration of fluid flow changes stresses and strains



Differential equations

- Hydraulics
 - Darcy's Law

$$\mathbf{v} = -\frac{\mathbf{k}}{\mu} \nabla \left(p + \rho_f g z \right)$$

Mass Conservation

$$\rho_f\left(S\frac{\partial\rho_f}{\partial t} + \alpha\frac{\partial\varepsilon_{vol}}{\partial t}\right) = -\nabla\cdot\left(\rho_f\mathbf{v}\right)$$

- Geomechanics
 - Force Equilibrium

$$\nabla \cdot \boldsymbol{\sigma} = \nabla \cdot \boldsymbol{\sigma}_{eff} - \boldsymbol{\alpha} \nabla p = -\rho \mathbf{g}$$

• Poroelastics

$$\frac{E(1-v)}{(1+v)(1-2v)} \cdot \frac{\partial^2 w}{\partial z^2} = \alpha \frac{\partial p}{\partial z} + \rho g$$

Steady State under Influence of Gravity

Hydraulics

$$\frac{\mathbf{k}\rho_f}{\mu}\nabla(p+\rho_f gz)=0$$

Boussinesq Assumption $\nabla(p + \rho_f gz) = 0$

Hydrostatics $p = -\rho_f gz$

Geomechanics
$$\frac{E(1-v)}{(1+v)(1-2v)} \cdot \frac{\partial^2 w}{\partial z^2} = -\alpha \rho_f g + \rho g$$

The second derivative of vertical deformation w is nonzero!

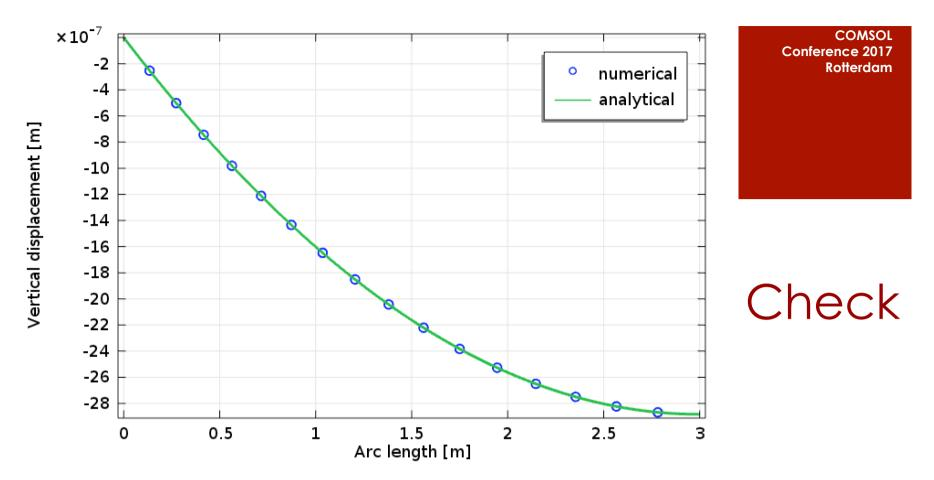
Analytical Solution

In case of constant parameters the second derivative is a constant.

→ The vertical deformation is a quadratic function of depth:

$$w(z) = \frac{(1+\nu)(1-2\nu)}{2E(1-\nu)} \left((\theta - \alpha)\rho_f + \rho_s \right) gz(z-2H)$$

with Poisson ratio ν , Young modulus E, porosity θ , Biot parameter α , fluid density ρ_f and solid density ρ_s



| Parameter | Value [unit] | Parameter | Value [unit] |
|------------------------|---------------------------|-------------------|---|
| Length L | 2 [m] | Biot parameter a | 0.79 |
| Height H | 3 [m] | Permeability k | $2 \bullet 10^{-13} [m^2]$ |
| Young modulus <i>E</i> | 14.4 [GPa] | Porosity θ | 0.2 |
| Poisson ratio v | 0.2 | Compressibility | 8.13 •10 ⁻¹¹ [Pa ⁻¹] |
| Fluid density | 940 [kg/m ³] | Viscosity μ | 0.122 [Pa•s] |
| Solid density | 1600 [kg/m ³] | | |


COMSOL Multiphysics

Zheng/Burridge 2003

The Analytical Solution can be used

- for computing steady states
- as initial state in unsteady numerical models
 Especially in transient simulations it is not necessary anymore to determine the initial steady state by a steady or unsteady pre-run of the numerical code
- as boundary conditions at vertical edges in numerical simulations
- comparison of steady states
- comparison of steady and unsteady states
- benchmark for code developers

Utilization in Numerical Modelling



Problem setting:

What is the original thickness of a system without any outer force that shrinks to a given thickness under influence of gravity?

Solutions:

In order to obtain the solution by a numerical model, several (maybe lots) of trial and error runs would be necessary to obtain an approximate solution.

Using the derived analytical solution, the original thickness can be calculated exactly and used in the numerical model

The Inverse Problem

Lets define H_0 as the height of the deformed steady state under the influence of gravity. In contrast H represents the thickness of the layer in a hypothetical environment without gravity. The two heights are connected by the formula:

$$H = H_0 + w_{\max}$$

Combining the above equations holds:

with

$$w_{\max} = \frac{1 - AH_0}{A} \pm \sqrt{\frac{\left(1 - AH_0\right)^2}{A^2} - H_0^2}$$
with

$$A = \frac{\left(1 + v\right)\left(1 - 2v\right)}{E\left(1 - v\right)}\left(-\alpha\rho_f + \rho\right)g$$

Generalization for Multi-layer systems

The described solution can be extended to systems of horizontal layers with interface conditions:

$$w_n(0) = 0$$

$$\frac{\partial w_i}{\partial z}(H) = 0 \qquad \text{for } i = 1...n-1$$


$$w_i(z_{i+1}) = w_{i+1}(z_{i+1}) \qquad \text{for } i = 1...n-1$$

The inverse task can also be solved for a system of layers[#]

[#] A system of quadratic systems has to be solved. This can be performed easily by a numerical iteration

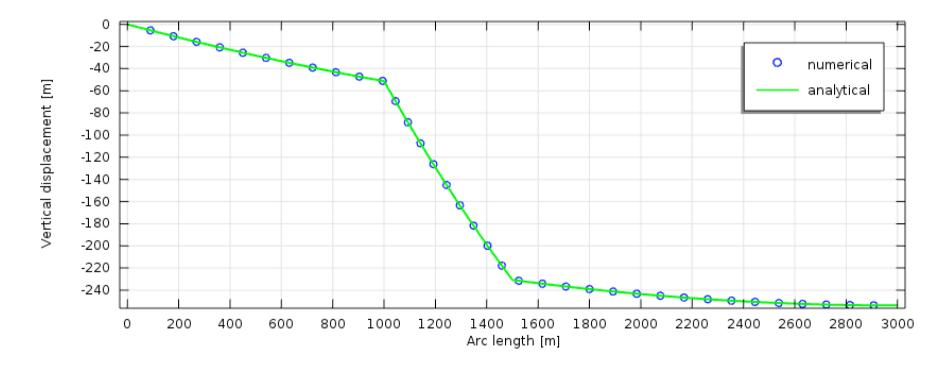
Application

Example, following Nopper et al. (2012)



| Parameter | Value [unit] | Parameter | Value [unit] |
|-----------------|---------------------------|------------------------------|---|
| Length L | 10000 [m] | Biot parameter <i>a</i> | 1 |
| Young modulus E | 80, 800 [MPa] | Permeability k | $\begin{array}{c} 2.9 \bullet 10^{-11}, \\ 1.18 \bullet 10^{-14} \ [m^2] \end{array}$ |
| Poisson ratio v | 0.25 | Porosity θ | 0.25 |
| Well radius | 0.1 [m] | Compressibility | 4.4•10 ⁻¹⁰ [Pa ⁻¹] |
| Fluid density | 990 [kg/m ³] | Viscosity | 0.001 [Pa•s] |
| Solid density | 2750 [kg/m ³] | Pressure rise s ₀ | 1000 [psi] |

Steady Initial State



COMSOL Multiphysics

Reference State

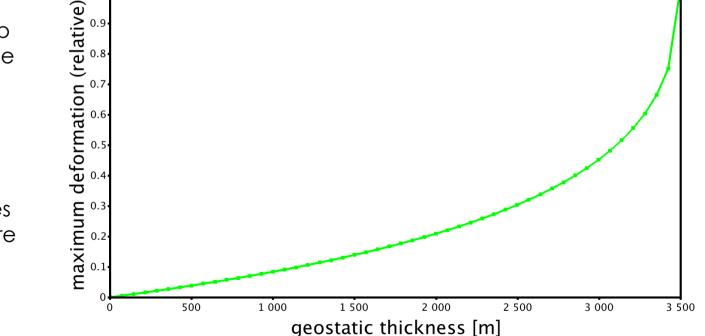
A common parameter for a geological set-up is used to explore the applicability of the presented approach.

| Parameter | Value [unit] | Parameter | Value [unit] |
|------------------------|------------------------------|--------------------------------|-----------------------------|
| Young modulus E | 100 [MPa] | Biot parameter α | 1 |
| Poisson ratio ν | 0.25 | Porosity θ | 0.25 |
| Fluid density ρ_f | 1000 [kg/m ³] | Gravity accelera- tion g | 9.81 [m/s ²] |
| Bulk density ρ_b | 2500 [kg/m ³] | Thickness H | 3000 [m] |

Dependence of Maximum Deformation on Thickness

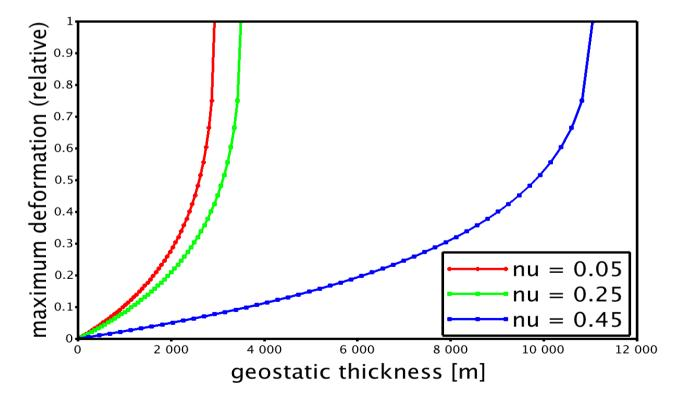
Maximum deformation (normalized) in dependence of thickness H_0 for the reference parameter set

For values up to 3500 m the proposed approach delivers real(istic) values. For higher values the results are complex values.



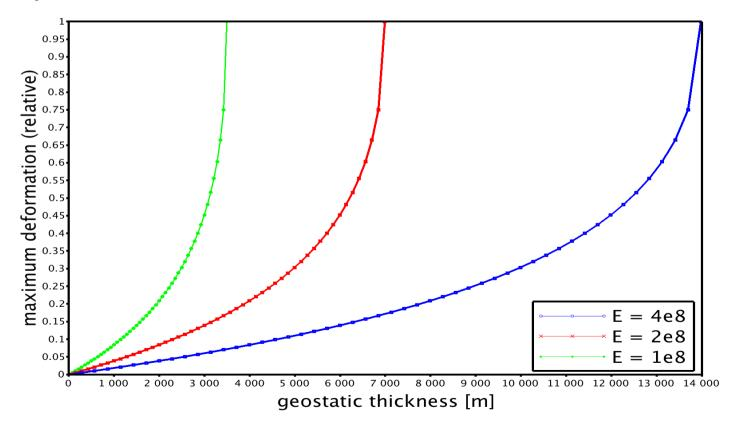
Dependence on Poisson Ratio

Maximum deformation (normalized) in dependence of thickness H_0 for the reference parameter set



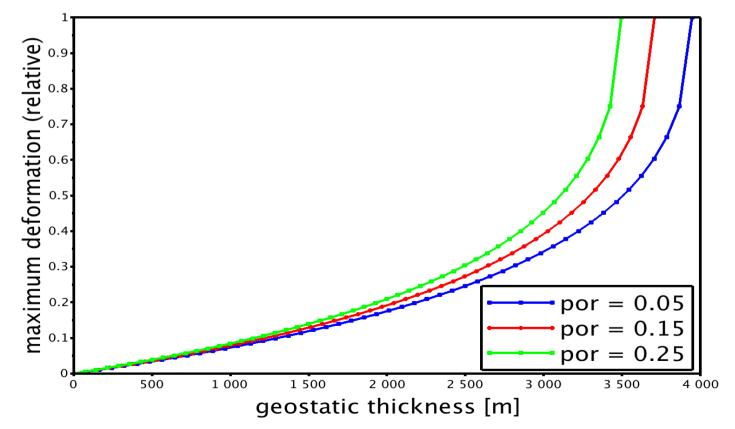
Dependence on Young Modulus

Maximum deformation (normalized) in dependence of thickness H_0 and Young modulus E



Dependence on Porosity

Maximum deformation (normalized) in dependence of thickness H_0 and Young modulus E



Summary & Conclusion

- If gravity is taken into account, vertical deformation is a quadratic function of depth
- In order to take that into account the modeller has to use a (hypothetical) thickness of a layer without gravity influence
- That hypothetical thickness can be computed by the presented analytical approach
- The approach can be extended to mult-layer systems
- The proposed approach delivers real(istic) values for the thickness of the system without gravity influence

Acknowledgements

gebo



Cebo Forschungsverbund Geothermie und Hochleistungsbohrtechnik

Georg-August Univ. of Göttingen



GEORG-AUGUST-UNIVERSITÄT GÖTTINGEN

German Univ. of Technology in Oman



References

- COMSOL Multiphysics (2017), http://www.comsol.com
- Holzbecher E. (2014), Energy Pile Simulation an Application of THM-Modeling, COMSOL Conf. 2014, Cambridge, UK
- Holzbecher E. (2017), Solutions for Poroelastic Layers under the Influence of Gravity, submitted to: Int. J. of Rock Mechanics and Rock Engineering, presented at GeoProc2017 conference in Paris
- Nopper R.W., Clark J.E., Miller C. (2012) Poroelastic models of stress diffusion and fault re-activation in underground injection, COMSOL Conf. 2012, Boston, USA