Dielectric Properties of Heterogenous Media with Inclusion of Fractal Geometry

S. Athalye¹, Y. W. Low¹, Dr. M. Zubair¹ (Advisor), Dr. Y. S. Ang¹, and Dr. Ricky L. K. Ang¹

1. Engineering Product Development, Singapore University of Technology and Design (SUTD), Singapore

A numerically and experimentally validated analytical model to describe the electrostatic properties of dielectrics with fractal irregularities is developed based on recently proposed fractional-dimensional electromagnetic models. Fractality can be induced into regular integer-dimensional shapes using defined mathematical methods. The fractional dimension of the structures is given by Hausdorff's formula. We induced fractality at different levels in geometries including 3D cube/cuboid (for experiments and simulations) and 2D square/rectangle (for simulations). Full-wave simulations using COMSOL and experiments were employed to verify our analytical models.

Effect of Fractal Plate Distance

Cantor Plates geometry: divide the region between the electrode plates into alternating parallel layers of dielectric and air, with the thickness of each dielectric layer set to the length of the components of a Cantor set of certain removal factors (3, 4, 5, 6, and 7) at the 4th iteration.

Fractal Dimension: Fractal dimension (α) of plate distance (d) for a removal factor (r) using Hausdorff's formula: $\alpha = -\frac{\log(2)}{\log\left[\frac{1-1/r}{2}\right]}$

Theoretical scaling to be followed by simulation results of capacitance (*C*) for fractal dimension (α) and plate distance (d): $C \propto \frac{1}{d\alpha}$

Results: the simulation results and practical experiments satisfied the theoretical scaling.




Fig 3: Varying plate area for Cantor Bars

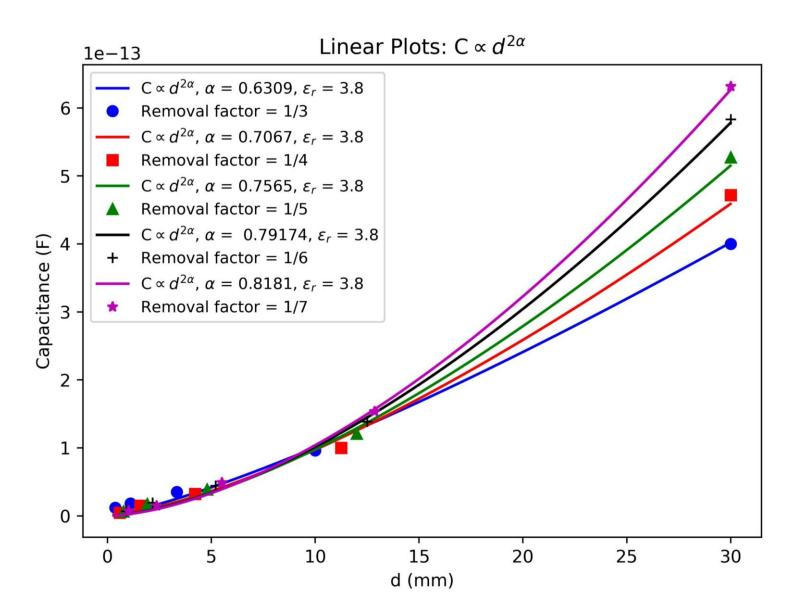


Fig 4: Simulation results for Cantor Bars of different removal factors

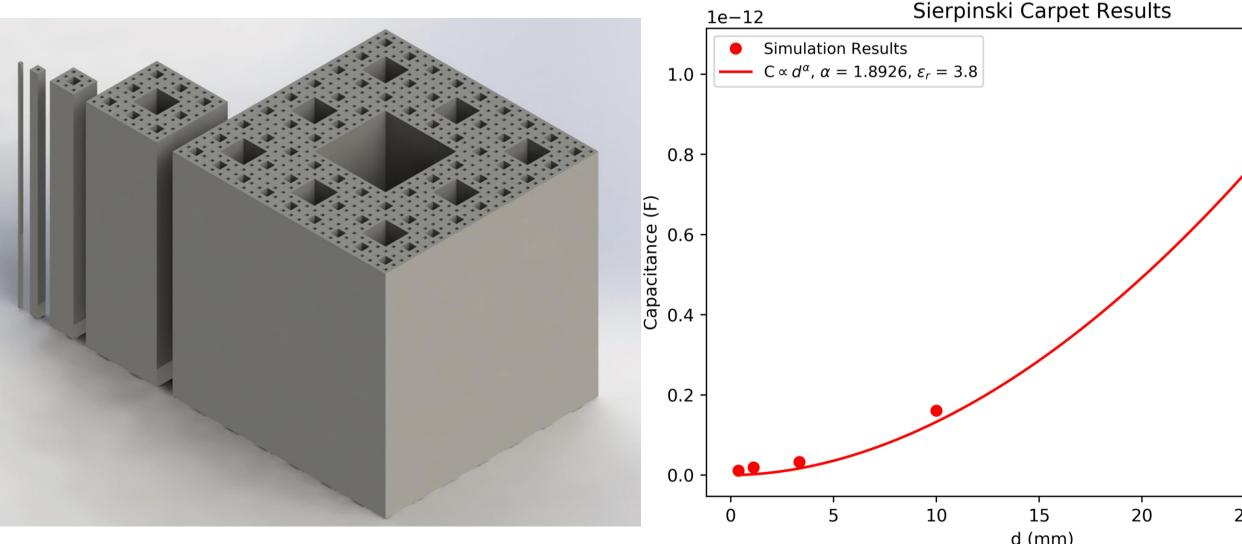


Fig 5: Varying plate area for Sierpinski Carpet

Fig 6: Simulation results for Sierpinski Carpet

Effect of Fractal Plate Distance and Area

(A) Menger Sponge Geometry: the dielectric had the geometry of Menger sponges with the highest iteration being 3. The plate electrodes also have a fractal area.

Fractal dimension: theoretically determined by Hausdorff's formula (α_H). The overall shape of the dielectric is cubic, the plate area has a fractal dimension of $(2/3)^*\alpha_H$ and the plate distance has a fractal dimension of $\alpha_H/3$.

Theoretical scaling to be followed by simulation results (C) for Hausdorff dimension (α_H) and the distance between plates (d): $C \propto d^{\alpha_H}$

(B) Cantor Dust Geometry: create Cantor sets along all 3 orthogonal directions with an overall cubic structure. Thus, both plate area and plate distance are fractal.

Fractal dimension: overall structure is cubic, the plate area is $d^{2\alpha}$ while the plate distance is d^{α} . Hence the overall dimension ($d^{2\alpha} / d^{\alpha} = d^{\alpha}$) is α , where α is the Hausdorff dimension for a certain removal factor.

Theoretical scaling to be followed by simulation results (C) for Hausdorff dimension (α) and side of cube (d): $C \propto d^{\alpha}$

Results: for both cases, the simulation results satisfied the theoretical scaling.

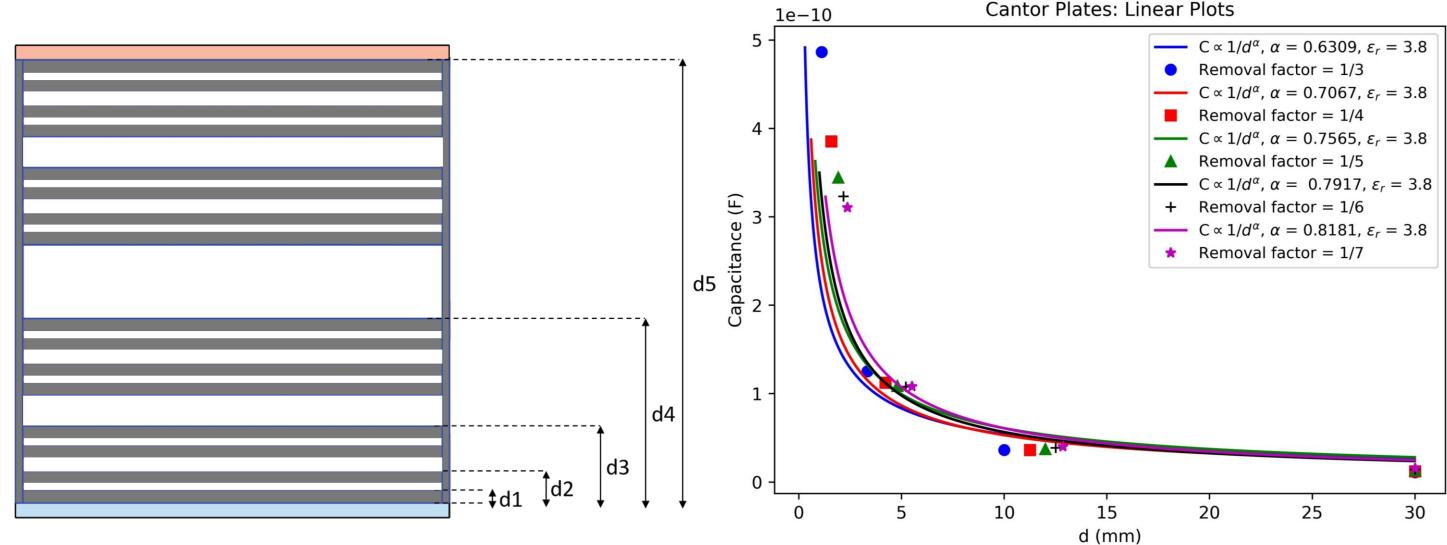


Fig 1: Discrete *d* values within 4th Cantor set iteration cube – varying plate distance in a *fractal* manner

Fig 2: Simulation results for Cantor Plates of different removal factors

Effect of Fractal Plate Area

(A) Cantor Bars geometry: create Cantor sets along two orthogonal directions to form fractal plate area (of a square outer shape) and extrude it along the third perpendicular direction to create non-fractal plate distance.

Fractal Dimension: The plate area is $d^{\alpha} \times d^{\alpha}$, where d is the side of the square, and α is the Hausdorff dimension for a certain removal factor. The fractal dimension of the plate area ($d^{2\alpha}$) is 2α .

Theoretical scaling to be followed by simulation results (C) for Hausdorff dimension for certain removal factor (α) and the distance between plates (d): $C \propto d^{2\alpha}$

(B) Sierpinski Carpet geometry: creating Sierpinski carpet as the plate area and extruding it, thus creating a fractal plate area and non-fractal plate distance.

Fractal Dimension: The fractal dimension for Sierpinski Carpet is a theoretical value determined by Hausdorff's formula.

Theoretical scaling to be followed by simulation results (C) for Hausdorff dimension (α_H) and the distance between plates (d): $C \propto d^{\alpha_H}$

Results: for both cases, simulation results satisfied the theoretical scaling.




Fig 7: Varying parameters for Menger Sponge

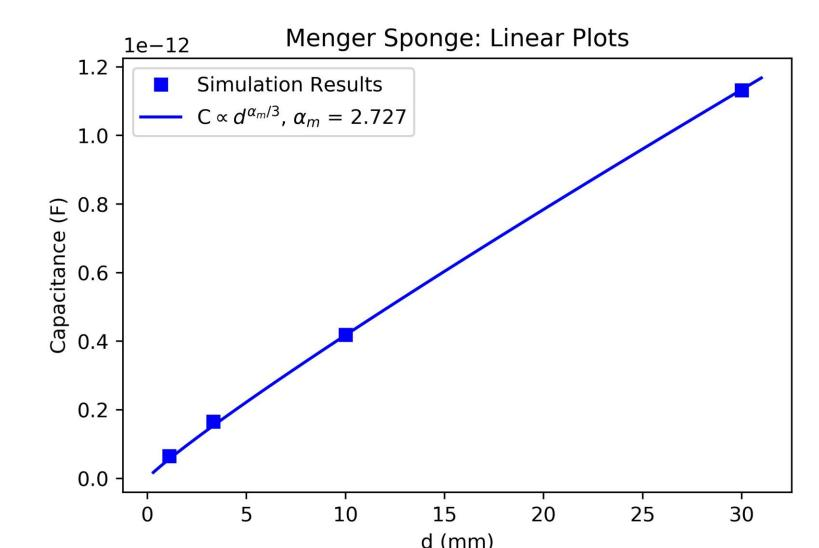


Fig 8: Simulation results for Menger Sponge

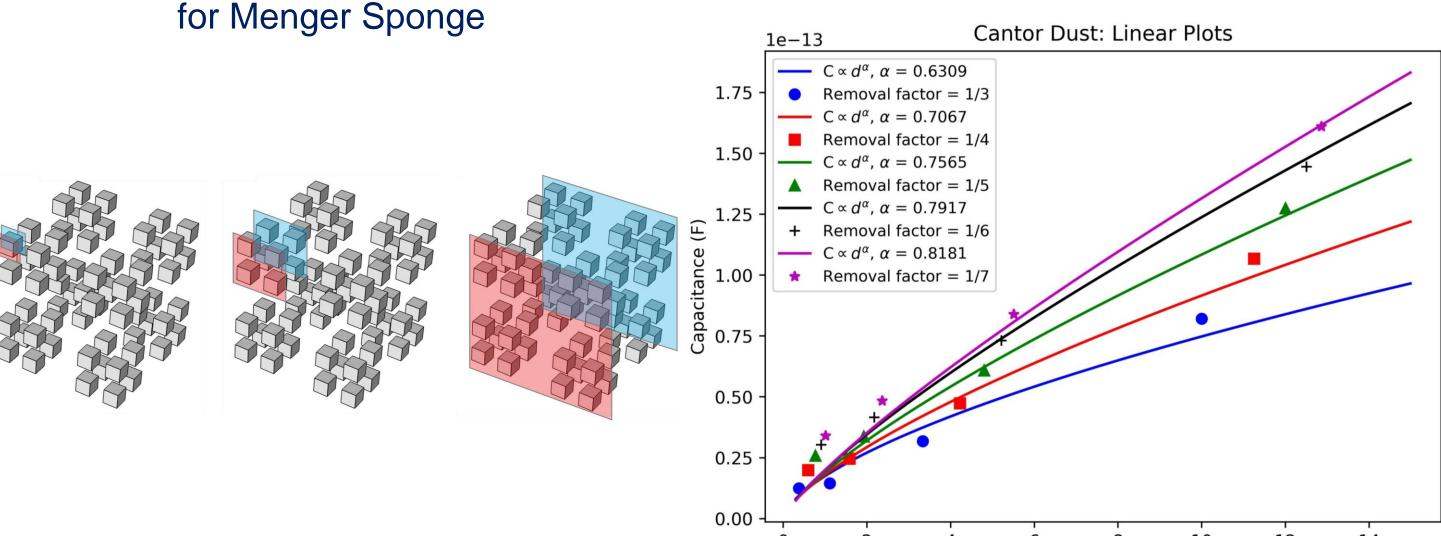


Fig 9: Varying parameters for Cantor Dust

Fig 10: Simulation results for Cantor Dust

References

- These works are funded by SUTD Temasek Lab (IGDS S16 02 05 1) and USA AFOSR (AOARD FA2386-17-1-4020). Y. W. Low and S. Athalye are supported by the SUTD Undergraduate Research Opportunities Programme (UROP).
- [1] Mejdoubi, A. and C. Brosseau, "Duality and similarity properties of the effective permittivity of two-dimensional heterogeneous medium with inclusion of fractal geometry," *Physical Review E*, Vol. 73, No. 3, 031405, 2006.
- [2] Zubair, M., M. J. Mughal, and Q. A. Naqvi, *Electromagnetic Fields and Waves in Fractional Dimensional Space*, Springer, Berlin, 2012.
- [3] Zubair, M. and L. K. Ang, "Fractional-dimensional Child-Langmuir law for a rough cathode," *Physics of Plasmas*, Vol. 23, No. 7, 072118, 2016.J